

# DATA SHEET | FIREMIKS® 450-1-2-3-PP-M

#### MOBILE PROPORTIONING SYSTEM WITH SELECTABLE 1%-2%-3% DOSING

Robust, mobile and easy proportioning system for firefighting, with working pressure up to 16 bar and flow up to 450 lpm. Extinguishing water drives the volumetric water motor, which in its turn drives the positive displacement dosing piston pump, that doses the correct amount of concentrate in the extinguishing water. No additional energy is needed, and the dosing is automatic - no requirement for calibration or pressure balancing. Dosing is also immediate which allows quickly opening and closing the nozzles (pulsing).

FIREMIKS is equipped with a Manual air relief to speed up priming of dosing pump (alternatively Automatic air relief valve). Flushing of dosing pump is done automatically when the concentrate inlet is closed with Selector valve Dosing/Flushing (no 4 on Flow chart).

Easy to select 1%, 2% and 3% with two Shut-off valves (no 9 on Flow chart) placed on dosing pump - even while unit is in action.

Complete with sturdy bottom bracket and handle (surrounding frame available as alternative), suction pipe and a separate Y-filter to protect from foreign particles entering the water motor.

Available also in different water motor material (Ni-Al-Bronze) and with an optional Dosing return valve (DRV) that allows for testing the system without mixing the concentrate, a Pressure Relief valve (PRV) also included. More options towards the end of this document.



## **TECHNICAL DATA**

Max water flow rate @rpm:	450 lpm (119 US gpm) @1430 rpm	
Min water flow rate @ 8 bar 1-20 cP *:		
Min water flow rate @ 4 bar 1-20 cP *:		
Viscosity range:**	1-1800/3600 cP (Brookfield #4 60/30rpm)	
Dosing rate: ***	Selectable 1%-2%-3%	
Max inlet operating pressure:	16 bar (232 psi)	
Factory tested pressure:	24 bar (350 psi)	
Suction height:	0 meters (0 ft) Gravity feed (Up to 1 meter at full flow)	
Operation temperature:	1°C to 55 °C (34°F to 131°F)	
Storage temperature, dry condition:	-30°C to 55°C (-22° to 131°F)	
Connections water motor G (ISO 228-1) male:	228-1) male: G 2" - DN 50 – Couplings in customers choice available G 1/2" – DN 15 - Equipped with suction pipe	
Connection pump:		

\* Notes on minimum flow:

- Minimum flow rate is the flow where dosing reaches 3.0 %.
- Minimum flow changes depending on system pressure and viscosity properties of the concentrate and design of the
- suction line. See Instruction Manual.
- Below min flow, there is still dosing if the unit is rotating.
- Once min flow is reached in a typical application, usually dosing is no longer pressure sensitive at higher flows.
- \*\*Consult with Firemiks AB for higher viscosities
- \*\*\* Dosing tolerance 1,0-1,3%, 2,0-2,6% and 3,0-3,9% according EN 13565, NFPA 11 and FM 5130

Document: Data Sheet-FIREMIKS-450-1-2-3-PP-M\_2022-08

Last saved: 2022-08-09



#### MATERIALS

FIREMIKS Aluminium – For fresh water/salt water occasional use		FIREMIKS Bronze – For saltwater/offshore	
Water motor:	Alu AA 6082/7075-T6, (housing / rotor) Hard- anodized and PTFE-coated, Stainless steel AISI 316 (fasteners), PET (vanes), NBR (O- rings).	Water motor:	Ni-Al-Bronze JM7 (C95500) (housing / rotor), Stainless Steel AISI 316 (fasteners), PET (vanes), NBR (O-rings)
Dosing pump:	Wetted: Brass (head), ceramics, NBR (seals), stainless steel. Other: aluminium (body), hardened steel with corrosion protection (crankshaft), AISI 316 Fasteners	Dosing pump:	Wetted: Brass (head), ceramics, NBR (seals), stainless steel. Other: aluminium (body), hardened steel with corrosion protection (crankshaft), AISI 316 Fasteners
Flexible hoses:	High grade stainless steel + PTFE	Flexible hoses:	High grade stainless steel + PTFE
Fittings:	Stainless steel AISI 316L	Fittings:	Stainless steel AISI 316L
Ball valves:	Nickel-plated brass, brass, PTFE, SS	Ball valves:	Stainless Steel AISI 316, PTFE
Frame	Stainless steel	Frame	Stainless steel

### APPROXIMATE DIMENSIONS AND WEIGHT

Overall dim. L x W x H mm	515 x 385 x 340
Weight Aluminium:	22 kg
Weight Bronze:	35 kg
A stud disconcioner and unight descending on actional equipment	

Actual dimensions and weight depending on optional equipment.

#### PRESSURE LOSS TABLE (@ 8 bar)

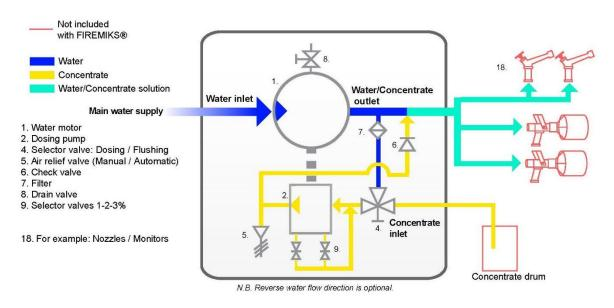
0.0 h = 1
0,8 bar
1,2 bar
2,25 bar

Pressure loss will vary slightly up to ±0,3bar depending on system pressure.

#### **PRODUCT NO**

1	Aluminum:	450-1-2-3-PP-M-ALU
	Bronze:	450-1-2-3-PP-M-BRZ

#### **PRINCIPLE FLOW CHART**

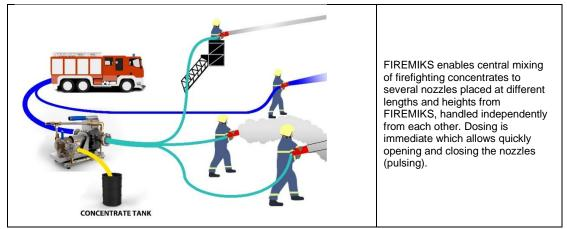




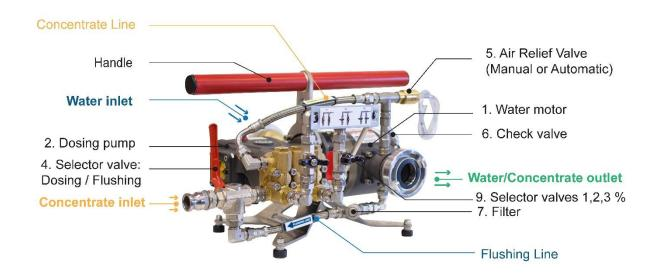
### EASY TO SELECT DOSING RATE



#### **ONE FIREMIKS – SEVERAL NOZZLES**



### **OVERVIEW MAIN PARTS**



Document: Data Sheet-FIREMIKS-450-1-2-3-PP-M\_2022-08

Last saved: 2022-08-09



### **RECOMMENDED SPARE PARTS FOR 2 – 5 YEARS**

Water motor parts	Dosing pump parts	Complete unit parts
1.10 Set of vane plates (5 pcs)	2.10 Water seals and plunger kit	3.10 Automatic Air relief valve
1.20 Set of Mechanical Seals (2 pcs)	2.20 In/Out valve kit	(3.11 Manual Air relief valve)
1.30 Set of Ball Bearings (2 pcs)		3.20 Check valve
1.40 Set of O-rings (6 pcs)		3.40 Filter flushing line
1.45 Set of Gable inserts (2 pcs)		

Always mention the serial number of the units concerned when ordering Spare parts.

### **OPTIONAL FEATURES / ITEMS**

Features / Items	Description	
Reversed water flow direction (right to left)	Standard flow direction is from left to right seen from pump side.	
High-grade stainless-steel ball valves	Replacing brass valves (Already standard on Bronze and SS water motor version and valves with iso 5211 interface)	
Alternative couplings for water motor	The unit can be delivered with 2,5" hose couplings in customers choice. Flanges (ANSI, DIN), Storz couplings, etc.	
Certifications / Factory Acceptance tested (FAT)	Each unit can be type tested according to applicable parts of NFPA 11 or EN 13565, Factory Acceptance tested (FAT) or delivery inspected by <i>DNV-GL</i> or <i>Bureau Veritas</i> .	
Flap check valve on concentrate inlet	To avoid water overflow of the concentrate tank if wrong handling of the Selector valve Dosing / Flushing occurs in flooded wet pipe systems.	
Check valve on internal flushing line	To avoid leakage of concentrate in dry pipe or non-pressurised water pipe systems if wrong handling of the Dosing / Flushing valve occurs. (If unit is installed semi-fixed).	
Higher spring rate in check valve in internal dosing line	To avoid leakage of concentrate in dry pipe or non-pressurised water pipe systems in combination with gravity feed. (If unit is installed semi-fixed).	
Material certificates EN 10204	Depending on availability, material certificates for the water motor materials and some other parts can be provided if specified when ordered.	

### APPROXIMATE GROSS WEIGHT AND DIMENSIONS OF GOODS

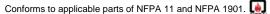
The unit is delivered on a EUR pallet, with instruction manual in printed form.

Overall dim of packaging.		
L x W x H cm:		60 x 80 x 55
Weight of	Aluminium	47 kg
packaged goods:	Bronze and	60 kg

**Note!** Weight and dimensions specified here serves only as a guideline, and may vary depending on if you choose different optional equipment. Correct weight and dimension of the goods are given before delivery.

#### FIREMIKS® is a registered trademark owned by Firemiks AB in Sweden.

Firemiks AB is SS-EN ISO-9001:2015 certified by Bureau Veritas, cert.no SE006796-1. Scope of supply: Development, production and sales of water motor driven dosing systems for firefighting. **CE** FIREMIKS® is CE-marked and production is made according to European Directive 2006/42/EC.



We reserve the right to make changes in the specifications without prior notice.



Document: Data Sheet-FIREMIKS-450-1-2-3-PP-M\_2022-08

Last saved: 2022-08-09